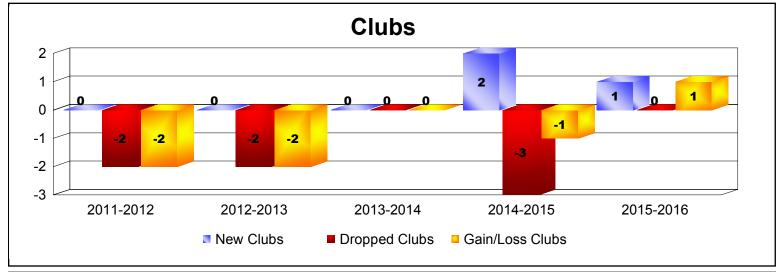
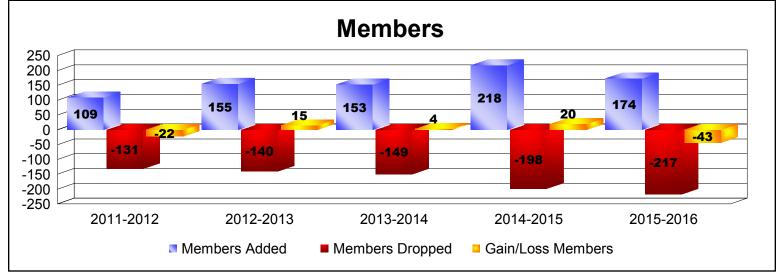
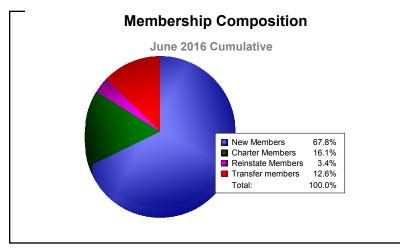
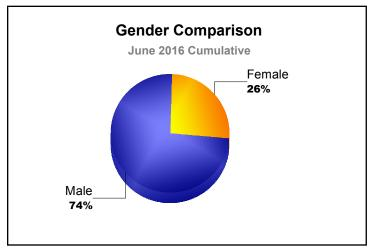
District 201C1 As of June 2016 Cumulative

Year	New Clubs	Dropped Clubs	Gain/ Loss Clubs	New Members	Charter Members	Reinstate Members	Transfer Members	Total Member Added	Total Members Dropped	Gain/ Loss Members
2011-2012	0	-2	-2	88	0	1	20	109	-131	-22
2012-2013	0	-2	-2	140	1	1	13	155	-140	15
2013-2014	0	0	0	138	0	3	12	153	-149	4
2014-2015	2	-3	-1	138	52	4	24	218	-198	20
2015-2016	1	0	1	118	28	6	22	174	-217	-43
Average	1	-1	-1	124	16	3	18	162	-167	-5









MBR0065 Page 1 of 1 9/15/2016 10:43:02AM